

### 3.0x1.0mm RIGHT ANGLE SMD CHIP LED **LAMP**



**ATTENTION OBSERVE PRECAUTIONS** FOR HANDLING **ELECTROSTATIC** DISCHARGE SENSITIVE DEVICES

Part Number: APFA3010SEEZGQBDC

Hyper Red Green Blue

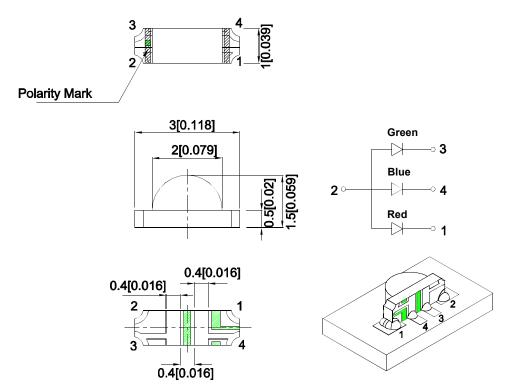
### **Features**

- 3.0x1.5x1.0mm right angle SMD LED, 1.0mm thickness.
- Low power consumption.
- Wide viewing angle.
- Ideal for backlight and indicator.
- Package: 2000pcs / reel.
- Moisture sensitivity level : level 3.
- Tinned pads for improved solderability.
- RoHS compliant.

### **Descriptions**

- The Hyper Red source color devices are made with AlGaInP on GaAs substrate Light Emitting Diode.
- The Green source color devices are made with InGaN on Sapphire Light Emitting Diode.
- The Blue source color devices are made with InGaN Light Emitting Diode.
- Electrostatic discharge and power surge could damage the LEDs.
- It is recommended to use a wrist band or antielectrostatic glove when handling the LEDs.
- All devices, equipments and machineries must be electrically grounded.

### **Package Dimensions**



SPEC NO: DSAJ4410

**APPROVED: Wynec** 

- 1. All dimensions are in millimeters (inches).
- 2. Tolerance is ±0.2(0.008") unless otherwise noted.
- 3. The specifications, characteristics and technical data described in the datasheet are subject to change without prior notice.

  4. The device has a single mounting surface. The device must be mounted according to the specifications.

**REV NO: V.16B** DATE: FEB/22/2017 PAGE: 1 OF 6 **CHECKED: Allen Liu** DRAWN: L.T.Zhang ERP: 1203013228

### **Selection Guide**

Part No.	Emitting Color (Material)	Lens Type	lv (mcd) [2] @ 20mA		Viewing Angle [1]
		,	Min.	Тур.	201/2
APFA3010SEEZGQBDC	Hyper Red (AlGaInP)		80	140	150°
	Green (InGaN)	Water Clear	300	500	
	Blue (InGaN)		40	70	

- 1.  $\theta$ 1/2 is the angle from optical centerline where the luminous intensity is 1/2 of the optical peak value.
- Luminous intensity / luminous Flux: +/-15%.
   Luminous intensity value is traceable to CIE127-2007 standards.

### Electrical / Optical Characteristics at TA=25°C

Symbol	Parameter	Emitting Color	Тур.	Max.	Units	Test Conditions
λpeak	Peak Wavelength	Hyper Red Green Blue	630 515 460		nm	IF=20mA
λD [1]	Dominant Wavelength	Hyper Red Green Blue	621 525 465		nm	IF=20mA
Δλ1/2	Spectral Line Half-width	Hyper Red Green Blue	20 30 25		nm	IF=20mA
С	Capacitance	Hyper Red Green Blue	25 45 100		pF	VF=0V;f=1MHz
VF [2]	Forward Voltage	Hyper Red Green Blue	2 3.3 3.3	2.5 4.1 4	V	IF=20mA
lr	Reverse Current	Hyper Red Green Blue		10 50 50	uA	V <sub>R</sub> =5V

### Notes:

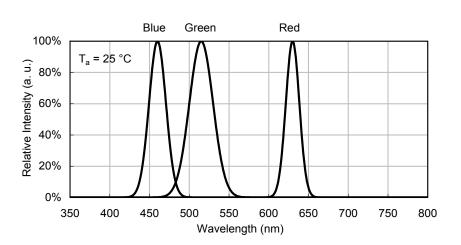
- 1. Wavelength: +/-1nm.
- 2. Forward Voltage: +/-0.1V.
- 3. Wavelength value is traceable to CIE127-2007 standards.
- 4. Excess driving current and / or operating temperature higher than recommended conditions may result in severe light degradation or premature failure.

### Absolute Maximum Ratings at TA=25°C

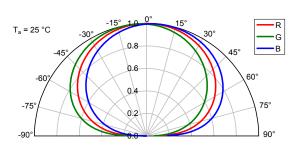
Parameter	Hyper Red	Green	Blue	Units		
Power dissipation	75	102.5	120	mW		
DC Forward Current	30	25	30	mA		
Peak Forward Current [1]	195	150	150	mA		
Electrostatic Discharge Threshold (HBM)	3000	450	250	V		
Reverse Voltage	5			V		
Operating Temperature	-40°C To +85°C					
Storage Temperature	-40°C To +85°C					

- Notes: 1. 1/10 Duty Cycle, 0.1ms Pulse Width.
- Relative humidity levels maintained between 40% and 60% in production area are recommended to avoid the build-up of static electricity Ref JEDEC/JESD625-A and JEDEC/J-STD-033.

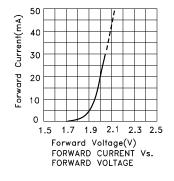
SPEC NO: DSAJ4410 **REV NO: V.16B** DATE: FEB/22/2017 PAGE: 2 OF 6 APPROVED: Wynec **CHECKED: Allen Liu** DRAWN: L.T.Zhang ERP: 1203013228

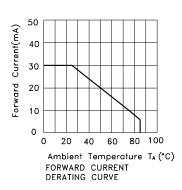


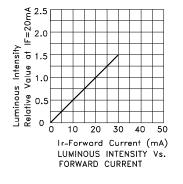
**RGB Spatial Distribution** 

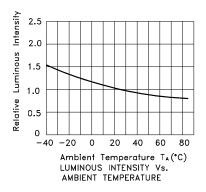


### APFA3010SEEZGQBDC Hyper Red



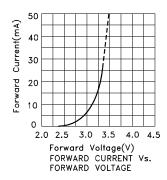


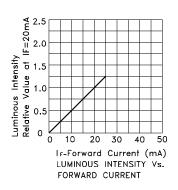


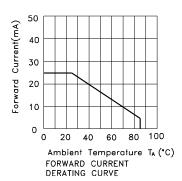


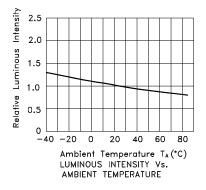
SPEC NO: DSAJ4410 REV NO: V.16B DATE: FEB/22/2017 PAGE: 3 OF 6
APPROVED: Wynec CHECKED: Allen Liu DRAWN: L.T.Zhang ERP: 1203013228

### Green

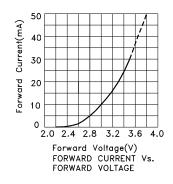


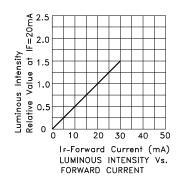


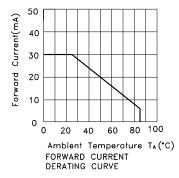


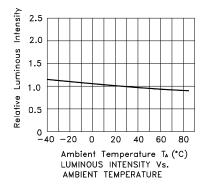


### Blue



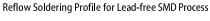


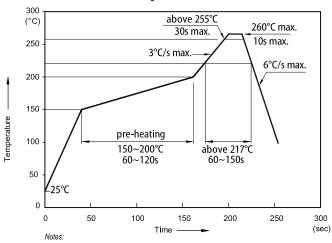




SPEC NO: DSAJ4410 REV NO: V.16B DATE: FEB/22/2017 PAGE: 4 OF 6
APPROVED: Wynec CHECKED: Allen Liu DRAWN: L.T.Zhang ERP: 1203013228

### APFA3010SEEZGQBDC



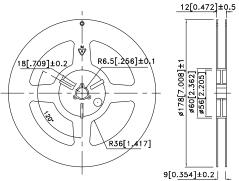


- 1. Don't cause stress to the LEDs while it is exposed to high temperature.
- 2. The maximum number of reflow soldering passes is 2 times.

  3. Reflow soldering is recommended. Other soldering methods are not recommended as they might cause damage to the product.

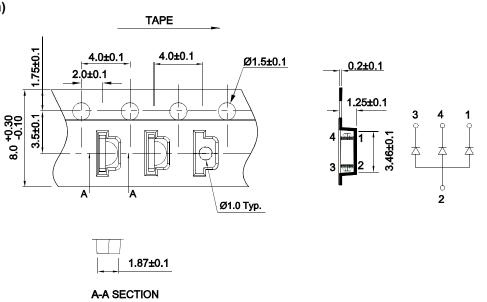
### **Recommended Soldering Pattern** (Units: mm; Tolerance: ± 0.1)

### 0.4 0.4 0.8 1 1



**Reel Dimension** 

### **Tape Dimensions** (Units: mm)



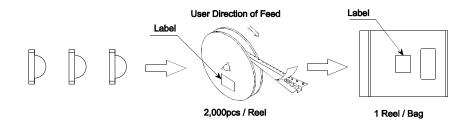
SPEC NO: DSAJ4410 APPROVED: Wynec

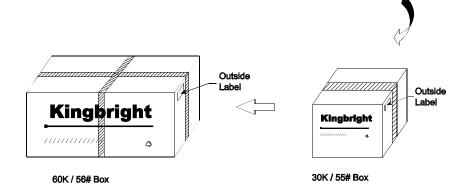
**REV NO: V.16B CHECKED: Allen Liu**  DATE: FEB/22/2017 DRAWN: L.T.Zhang

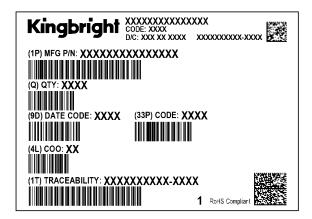
PAGE: 5 OF 6 ERP: 1203013228

### **PACKING & LABEL SPECIFICATIONS**

### APFA3010SEEZGQBDC







### Terms and conditions for the usage of this document

- 1. The information included in this document reflects representative usage scenarios and is intended for technical reference only.
- 2. The part number, type, and specifications mentioned in this document are subject to future change and improvement without notice. Before production usage customer should refer to the latest datasheet for the updated specifications.
- 3. When using the products referenced in this document, please make sure the product is being operated within the environmental and electrical limits specified in the datasheet. If customer usage exceeds the specified limits, Kingbright will not be responsible for any subsequent issues.
- 4. The information in this document applies to typical usage in consumer electronics applications. If customer's application has special reliability requirements or have life-threatening liabilities, such as automotive or medical usage, please consult with Kingbright representative for further assistance.
- 5. The contents and information of this document may not be reproduced or re-transmitted without permission by Kingbright.
- 6. All design applications should refer to Kingbright application notes available at http://www.KingbrightUSA.com/ApplicationNotes

SPEC NO: DSAJ4410 REV NO: V.16B DATE: FEB/22/2017 PAGE: 6 OF 6
APPROVED: Wynec CHECKED: Allen Liu DRAWN: L.T.Zhang ERP: 1203013228